Gridiron Victoria 2022 Annual General Meeting

20th July 2022 @ 19:00 (online via Zoom)



1. INTRODUCTION / WELCOME

The meeting was opened by the Registrar, Troy Haynes at 19:05

1.1 Attendances & Apologies

a. Individual, Associate & Life Members

ORGANISATION	FIRST NAME	LAST NAME	TITLE
	Hannah	Summerill	

b. Affiliate Members

ORGANISATION	FIRST NAME	LAST NAME	TITLE
Gridiron Australia	Bret	Mullavey	Director
South Eastern Predators	John	Perkins	President
Warriors Football	Alan	Dew	Life Member
Northern Raiders	Daniel	Strangis	
Western Crusaders	Dave	Larter	
Croydon Rangers	James	Arthur	President
Croydon Rangers	Latisha	Cowie-Cocker	
Croydon Rangers	Michael	Krischunas	
Bendigo Dragons	Steve	Bradshaw	President

c. General Members

ORGANISATION	FIRST NAME	LAST NAME	TITLE

d. Funding Partners

ORGANISATION	FIRST NAME	LAST NAME	TITLE

e. Staff & Board

ORGANISATION	FIRST NAME	LAST NAME	TITLE
Gridiron Victoria	Troy	Haynes	
Gridiron Victoria	Andy	Nilsson	
Gridiron Victoria	PJ	Vrazas	

f. Apologies

•	Apologics			
	ORGANISATION	FIRST NAME	LAST NAME	TITLE
	Gridiron Australia	Daniel	Noonan	
	Gridiron Victoria	Claudia	Davey	
	Gridiron Victoria	Jessica	Dengate	
	Bendigo Dragons	Thomas	Prince	



2. MINUTES

2.1 Attendances & Apologies

MOTION: That the minutes of the 2021 Annual General Meeting be accepted as a true and correct record of the meeting's proceedings and discussions.

Moved: Andy Nilsson Seconded: John Perkins

CARRIED

3. PRESENTATION OF ANNUAL REPORT

3.1 Chairperson's Report

The Chairpersons report prepared and written by Daniel Noonan was read by Troy Haynes.

The 2021 Chairpersons reports can be found attached at appendix 1

MOTION: That the 2021 Gridiron Victoria Chairpersons report be adopted.

Moved: Bret Mullavey Seconded: PJ Vrazas

CARRIED

4. PRESENTATION OF FINANCIAL STATEMENT

The Gridiron Victoria financial year runs between January & December following the calendar year. With the 2021 season being forced to move to starting in January 2022, due to COVID and the Victorian lockdown 6. The Financial results shows receipt of income from registrations without any low expenses, due to no operating costs.

The 2021 Financial reports can be found attached at appendix 2

4.1 Review of Operations

a. Revenue for the year ending 31 December 2021 was \$97,701.14

The net profit for Gridiron Victoria for 2021 is \$44,884.75. It will be noted that the P&L for 2022 when completed at the end of 2022 with reflect the costs for the 2021 season.

MOTION: That the 2021 Gridiron Victoria Chairpersons report be adopted.

Moved: Bret Mullavey Seconded: PJ Vrazas

CARRIED



5. ELECTION OF DIRECTORS

Troy Haynes was elected to the Chairpersons position, replacing Daniel Noonan who has taken up a role with Gridiron Australia.

Moved: Bret Mullavey Seconded: PJ Vrazas

CARRIED

Hannah Summerill was elected to the board of Gridiron Victoria

Moved: Alan Dew Seconded: Andy Nilsson

CARRIED

Kelly Lawlor was elected to the board of Gridiron Victoria

Moved: Alan Dew Seconded: PJ Vrazas

CARRIED

6. SOCIAL MEDIA & COMMUNICATIONS

Bret Mullavey provided summary of the traffic

Facebook Reach – 108,465 up 59.0% Instagram Reach – 49,539 up 31.7%

The 2021 Socials & Communications reports can be found attached at appendix 3

7. GENERAL BUSINESS

Welcome to the new board members for 2022, and big thank you to both Daniel Noonan & Bret Mullavey for all the work and support they have given Gridiron Victoria, and congratulations on their appointments to the board of Gridiron Australia.

8. Meeting Closed @ 19:28



APPENDIX 1

2021 SEASON CHAIRPERSON REPORT



2021 Finance Report

By Daniel Noonan 21st January 2021

Affiliate Member Presidents, Members, Partners & Guests, I am grateful for the opportunity given here as returning Chairman and Director to deliver the Chairman's Report on behalf of Gridiron Victoria Limited.

This past year has been a year full of challenges. I started the year with promises of change with the reintroduction of two divisions in the men's competition, to continue to try and grow our Junior and Women's competitions, to grow flag competitions across the state and to develop a fully functional schools program.

While unfortunately covid put a stop to many of those plans, I'm pleased to see that in 2021 we have 4 regional flag competitions starting across the state which GV will capture the participants from and be able to market too. The schools program ran over 20 successful clinics and has bookings already in 2022 to fill out the remaining scheduled clinics, while Bret Mullavey did tireless work on our social pages to reinvigorate the interest in the sport and to start distributing leads out to clubs for the 2022 seasons.

We saw the implementation of our Eagles Academy reinvigorate the growth of our Junior programs and we were able to field both U19 & U16 competition for the first time since 2019! Our mens competitions will had 2 divisions for the first time in 6 years and registrations were on par with 2019 which is a massive achievement after no games in 2020 and 2021. Part of the challenge for 2022 will be to relaunch women's football which has been severely affected by us not being able to play games since 2019.

We received some great information from the member survey and I hope the new board takes all the information on board and continues to listen to our members. The challenge now is to not only survive but thrive. We need to continue to try and work as one GV community and to stop thinking as a niche sport. To continue to grow we need to improve our coaching and club governance and continue to attract new players and volunteers to the sport.

My thanks go to my fellow Board members for their time and dedication to the advancement of the sport of gridiron in Victoria. All Board Members are volunteers and particularly in this challenging year for all i would like to thank them for their commitment.

Finally as many of you will know i have had to step down from the GV board as i have taken up a role with Gridiron Australia. I hope this will enable me and Bret Mullavey who has also joined the GA board to continue to grow the sport in Australia and drive even greater success. I would like to thank all of you for your support over the past 4 years. I'll still be involved with GV and at the Buccs and i'm confident the new board has the tools and experience to grow the sport even further in Victoria.

I wish all members a positive, safe and healthy 2022

Kind regards

Danirl Noonan Chairperson



APPENDIX 2

2021 SEASON FINANCIAL REPORT

Profit and Loss

Gridiron Victoria Incorporated For the year ended 31 December 2021

•	2021	YEAR TO DATE
Trading Income		
Colts Nationals	990.91	990.91
Grants	63,818.18	63,818.18
Interest Income	9.68	9.68
Online Registrations	31,468.28	31,468.28
Other Revenue	595.91	595.91
Sales Football 1001	181.82	181.82
Senior Match Fees	636.36	636.36
Total Trading Income	97,701.14	97,701.14
Cost of Sales		
Footballs for Match use	12,510.15	12,510.15
Total Cost of Sales	12,510.15	12,510.15
Gross Profit	85,190.99	85,190.99
Operating Expenses		
Accountancy Fees	1,210.91	1,210.91
Adelaide State Trip	26,640.28	26,640.28
Advertising - Digital	988.08	988.08
Advertising - Marketing	734.06	734.06
Coaching & Training	4,500.00	4,500.00
Professional Memberships	381.82	381.82
Revolutionise	3,409.09	3,409.09
Sundry Expenses	1,818.18	1,818.18
Vic Bowl	623.82	623.82
Total Operating Expenses	40,306.24	40,306.24
Net Profit	44,884.75	44,884.75

Balance Sheet

Gridiron Victoria Incorporated As at 31 December 2021

Trading Account 54,15 Total Bank 141,86 Current Assets 35,40 Accounts Receivable 35,40 Football 1001 Stock 2,44 Total Current Assets 179,70 Liabilities Current Liabilities GST 8,86 Rounding 6 Total Current Liabilities 11,176 Total Liabilities 11,176 Net Assets 168,52 Equity Current Year Earnings 44,88 Retained Earnings 123,64		31 DEC 2021
Cash Reserve Account 87,700. Trading Account 54,15 Total Bank 141,866 Current Assets 35,406 Accounts Receivable 35,400 Football 1001 Stock 2,444 Total Current Assets 37,845 Total Assets 179,700 Liabilities Current Liabilities GST 8,866 Rounding 6 Total Current Liabilities 11,176 Total Liabilities 11,176 Net Assets 168,521 Equity Current Year Earnings 44,88 Retained Earnings 44,88 Retained Earnings 123,64	Assets	
Trading Account 54,15 Total Bank 141,86 Current Assets 35,40 Accounts Receivable 35,40 Football 1001 Stock 2,44 Total Current Assets 37,84 Total Assets 179,70 Liabilities Current Liabilities Accounts Payable 2,31 GST 8,86 Rounding 6 Total Current Liabilities 11,176 Total Liabilities 11,176 Net Assets 168,521 Equity Current Year Earnings 44,88 Retained Earnings 44,88 Retained Earnings 123,64	Bank	
Current Assets 35,40 Accounts Receivable 35,40 Football 1001 Stock 2,44 Total Current Assets 37,84 Total Assets 179,70 Liabilities 2 Current Liabilities 2,31 GST 8,86 Rounding 11,17 Total Current Liabilities 11,17 Net Assets 168,52 Equity 44,88 Retained Earnings 44,88 Retained Earnings 123,64	Cash Reserve Account	87,703.83
Current Assets 35,40 Accounts Receivable 35,40 Football 1001 Stock 2,44 Total Current Assets 37,84 Total Assets 179,70 Liabilities Current Liabilities Accounts Payable 2,31 GST 8,86 Rounding 6 Total Current Liabilities 11,174 Total Liabilities 11,174 Net Assets 168,529 Equity Current Year Earnings 44,88 Retained Earnings 44,88 Retained Earnings 123,64	Trading Account	54,157.45
Accounts Receivable 35,400 Football 1001 Stock 2,44 Total Current Assets 37,843 Total Assets 179,700 Liabilities Current Liabilities Accounts Payable 2,310 GST 8,860 Rounding 11,170 Total Current Liabilities 11,170 Net Assets 168,529 Equity Current Year Earnings 44,88 Retained Earnings 44,88 Retained Earnings 123,64	Total Bank	141,861.28
Football 1001 Stock 2,447 Total Current Assets 37,847 Total Assets 179,704 Liabilities Current Liabilities Accounts Payable 2,310 GST 8,866 Rounding 101 Current Liabilities 111,176 Total Current Liabilities 111,176 Net Assets 168,529 Equity Current Year Earnings 44,888 Retained Earnings 123,64	Current Assets	
Total Current Assets 37,842 Total Assets 179,704 Liabilities Current Liabilities Accounts Payable 2,314 GST 8,866 Rounding 100 Total Current Liabilities 111,176 Total Liabilities 111,176 Net Assets 168,529 Equity Current Year Earnings 44,886 Retained Earnings 123,64	Accounts Receivable	35,400.80
Total Assets 179,704 Liabilities Current Liabilities Accounts Payable 2,310 GST 8,866 Rounding 10,170 Total Current Liabilities 11,176 Total Liabilities 11,176 Net Assets 168,529 Equity Current Year Earnings 44,886 Retained Earnings 123,64	Football 1001 Stock	2,442.13
Liabilities Current Liabilities Accounts Payable GST Rounding Total Current Liabilities 11,178 Net Assets Equity Current Year Earnings Retained Earnings	Total Current Assets	37,842.93
Current LiabilitiesAccounts Payable2,314GST8,86Rounding0Total Current Liabilities11,178Total Liabilities11,178Net Assets168,529EquityCurrent Year Earnings44,88Retained Earnings123,64	Total Assets	179,704.21
Accounts Payable GST Rounding Total Current Liabilities Total Liabilities Net Assets Equity Current Year Earnings Retained Earnings 12,310 18,866 11,17	Liabilities	
GST Rounding Total Current Liabilities Total Liabilities Net Assets Equity Current Year Earnings Retained Earnings Retained Earnings 8,86 8,86 11,176 11,176 11,176 123,64	Current Liabilities	
Rounding Total Current Liabilities Total Liabilities 11,178 Net Assets Equity Current Year Earnings Retained Earnings 123,64	Accounts Payable	2,310.00
Total Current Liabilities 11,178 Total Liabilities 11,178 Net Assets 168,529 Equity Current Year Earnings 44,888 Retained Earnings 123,64	GST	8,867.62
Total Liabilities Net Assets Equity Current Year Earnings Retained Earnings 11,178 168,529 44,88 123,64	Rounding	0.75
Net Assets Equity Current Year Earnings Retained Earnings 168,529 44,88 123,64	Total Current Liabilities	11,178.37
Equity Current Year Earnings 44,88 Retained Earnings 123,64	Total Liabilities	11,178.37
Current Year Earnings 44,884 Retained Earnings 123,64	Net Assets	168,525.84
Retained Earnings 123,64.	Equity	
	Current Year Earnings	44,884.75
Total Equity 168,525	Retained Earnings	123,641.09
	Total Equity	168,525.84



APPENDIX 3

SOCIALS & COMMUNCATIONS REPORT

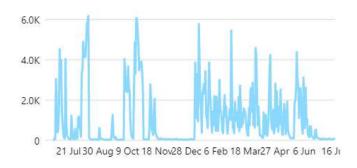
Audience **Current audience** Potential audience Facebook Page likes **6** Instagram followers **6** 8,112 3,524 Age & gender **6** Age & gender **6** 25-34 45-54 25-34 18-24 35-44 55-64 65+ 18-24 35-44 45-54 55-64 65+ Women Men Men Women Men 24% 76% 23.6% 76.4% Top towns/cities Top towns/cities Melbourne, VIC, Australia Melbourne, VIC, Australia 51.3% 39.1% Geelong, VIC, Australia Sialkot, Punjab, Pakistan 2.5% 4.1% Bendigo, VIC, Australia Geelong, VIC, Australia 2.8% 2% Sydney, NSW, Australia Sydney, NSW, Australia 2.4% 1.9% Ballarat, VIC, Australia Brisbane, QLD, Australia 1.9% 1.4% Adelaide, SA, Australia 1.5% Brisbane, QLD, Australia 1.5% Perth, WA, Australia 1.4% Auckland, New Zealand 1.1% Sialkot, Punjab, Pakistan 1% Top countries Top countries Australia Australia 86.1% 59.4% United States United States 10.3% 4.9% Pakistan New Zealand 1.8% 2.8% Pakistan United Kingdom 1.4% 1.1% Canada Brazil 1% 0.7% Brazil 0.6% United Kingdom 0.6% Mexico 0.5% France

0.3% Germany 0.2%

Reach

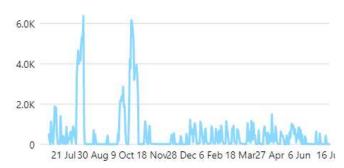
Facebook Page reach 6

108,465 1 59%



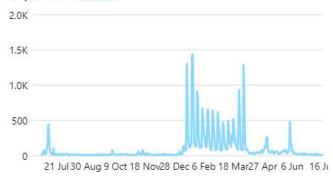
Instagram reach 6

49,539 ↑ 31.7%

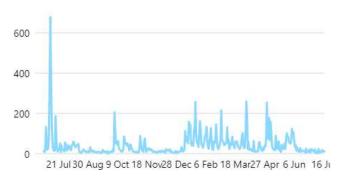


Page and profile visits

Facebook Page visits 0



Instagram profile visits 0



New likes and follows

Facebook Page new likes 6



Instagram new followers 0

